



Q1 2021 Earnings Call May 5, 2021

Forward Looking Statements

Statements included herein, including statements regarding SuRo Capital Corp.'s ("SuRo Capital", "SSSS", "we", "us" or "our") beliefs, expectations, intentions or strategies for the future, may constitute "forward-looking statements". SuRo Capital cautions you that forward-looking statements are not guarantees of future performance and that actual results or developments may differ materially from those projected or implied in these statements. All forward-looking statements involve a number of risks and uncertainties, including the impact of the COVID-19 pandemic and any market volatility that may be detrimental to our business, our portfolio companies, our industry, and the global economy, that could cause actual results to differ materially from the plans, intentions and expectations reflected in or suggested by the forward-looking statements. Risk factors, cautionary statements and other conditions which could cause SuRo Capital's actual results to differ from management's current expectations are contained in SuRo Capital's filings with the Securities and Exchange Commission ("SEC"). SuRo Capital undertakes no obligation to update any forward-looking statement to reflect events or circumstances that may arise after the date of this presentation.

Certain information discussed in this presentation (including information relating to portfolio companies) was derived from third-party sources and has not been independently verified. SuRo Capital makes no representation or warranty with respect to this information.

The following slides contain summaries of certain financial and statistical information about SuRo Capital. The information contained in this presentation is summary information intended to be considered in connection with review of our SEC filings and other public announcements we may make, by press release or otherwise, from time to time. We undertake no duty or obligation to publicly update or revise the information contained in this presentation unless required to do so by law. In addition, information related to past performance, while it may be helpful as an evaluative tool, is not indicative of future results, the achievement of which cannot be assured. You should not view the past performance of SuRo Capital or any of its portfolio companies, or information about the market, as indicative of SuRo Capital's or any of its portfolio companies' future results. The performance data stated herein may have been due to extraordinary market or other conditions, which may not be duplicated in the future. Current performance may be lower or higher than the performance data quoted. This presentation does not constitute an offer to sell or the solicitation of an offer to buy any securities of SuRo Capital.

2



Earnings Overview

- SuRo Capital's Net Asset Value ("NAV") per share is \$18.01 as of March 31, 2021
 - o Highest absolute NAV per share since inception; highest dividend-adjusted NAV per share since inception
 - o Increase from \$15.14 per share at December 31, 2020
 - Net Assets totaled approximately \$436.0 million at quarter-end
 - Coursera's (NYSE: COUR) IPO on March 31, 2021 provided significant value to our shareholders as of quarter end, beyond the monetization of our remaining Palantir Technologies Inc. (NYSE: PLTR) position
- 2 Year to date, SuRo Capital has declared 3 dividends totaling \$3.00 per share
 - \$2.50 per share cash/stock dividend declared May 4 and payable June 30
 - > Record Date: May 18
 - > Valuation Period: May 12, 13, 14
 - Election Deadline: June 16
 - \$0.25 per share cash dividend declared March 8 and paid April 15
 - $_{\circ}$ \$0.25 per share cash dividend declared January 26 and paid February 19



Top 5 Positions = 72% of Total Investment Portfolio at Fair Value

4

Based on Total Investment Portfolio Fair Value of \$275.8 million

		Cost Basis (\$ in millions)	Fair Value (\$ in millions)	% of Investment Portfolio
1	coursera	\$17.4	\$126.7	45.9%
2	Course Hero	\$5.0	\$32.5	11.8%
3	nextdoor	\$10.0	\$17.9	6.5%
4	OZY	\$10.9	\$11.5	4.2%
5	BL INK-HEALTH	\$10.0	\$10.0	3.6%
		\$53.3	\$198.6	72.0%

 SuRo Capital's Top 5 positions account for approximately 72% of the investment portfolio at fair value as of 3/31/2021



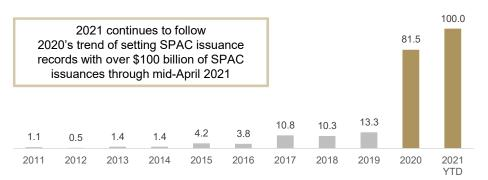
Notable Portfolio Company Developments

Portfolio Company	Ongoing Process	Commentary	
coursera	IPO	 On March 31st, Coursera (NYSE: COUR) went public via IPO at a reference price at the top of its range of \$33/share and an opening trade price of \$39/share. Coursera raised \$519 million in proceeds and closed the quarter at \$45/share. SuRo Capital currently holds 3,128,361 shares of COUR, all subject to certain lock-up provisions as of quarter-end. The cost basis of SuRo Capital's COUR holdings is approximately \$17.4 million. 	
ENJOY	SPAC Merger	 On April 28th, Enjoy and Marquee Raine Acquisition Corp. (NASDAQ: MRAC) announced that they "had entered into a definitive merger agreement to accelerate Enjoy's rapid growth and vision to pioneer the next disruptive channel for retail." The transaction has not yet closed. Upon the closing of the transaction, the combined company will operate as Enjoy Technology, Inc. and its common stock will be listed on the Nasdaq stock exchange under the ticker symbol "ENJY." 	
*Rover.com	SPAC Merger	 On February 11th, Rover announced plans to become a public company via a merger with True Wind Capital's SPAC, Nebula Caravel Acquisition Corp. (NASDAQ: NEBC), at a transaction that would value the combined company at \$1.35 billion. The transaction has not yet closed and a shareholder vote is planned for Q2 2021. Upon closing of the transaction, the combined company will operate as Rover Group and remain Nasdaq-listed under the ticker symbol "ROVR". 	



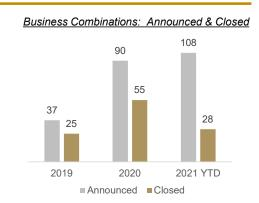
Recent SPAC Issuance

Total SPAC Issuance 2011-2021 YTD (\$ in billions)



SPAC Statistics: IPOs Executed & Business Combinations





2021 Select SPAC Merger Announcements - Venture Backed Companies





















































6









Source: Cowen SPAC Market Update (April 2021).



Investment Activity – Churchill Sponsor VI & VII

Churchill Description

- Churchill Capital Corp. is a special purpose acquisition company ("SPAC") group that leverages its advisor relationships, banking relationships, & financial expertise to create the first GP team focused purely on public equity vehicles
- The group leverages the active engagement of high performing Fortune 500 CEOs to invest & operate Churchill's businesses in the public market

Opportunity

- Churchill Capital VI is a technology-focused SPAC led by Churchill operating partner and former President of Y Combinator, Sam Altman
- Churchill Capital VII is a globally-focused SPAC seeking to invest in opportunities that include EMEA and APAC



SuRo Capital Investment

- SuRo Capital invested \$0.2 million in Churchill Sponsor VI and \$0.3 million in Churchill Sponsor VII
- As a result of the investment, SuRo Capital will receive founder shares and warrants in each vehicle
- Churchill Sponsor VI & Churchill Sponsor VII are entities containing sponsor shares for Churchill Capital Corp. VI & Churchill Capital Corp. VII, respectively

Previous Churchill Combinations

CHURCHILL CAPITAL II + CHURCHILL CAPITAL III + Skillsoft (1)

CHURCHILL CAPITAL III + MultiPlan.

CHURCHILL CAPITAL IV + CHURCHILL CAPITAL III + CHURCHILL CAPITAL IV + CHURCHILL CAPI

(1) Announced, but not closed.



Investment Activity – Architect Capital PayJoy SPV

PayJoy Description

- PayJoy has developed a patented smartphone locking technology that locks a consumer's device if a payment is missed. A single successful payment unlocks the consumer's device.
- PayJoy has monetized this technology by partnering with phone retailers to offer smartphone leases to sub-prime users at the point-of-sale in Mexico and abroad.

Opportunity

- Credit opportunity to fund a high-performing, predictable asset at an attractive interest rate
- Key terms include:
 - 17.5% interest rate, exclusive of a 1.0% per annuum fee;
 - 42-month term;
 - Potential allocation of equity warrants



8

SuRo Capital Investment

- SuRo Capital committed \$10.0 million to Architect Capital PayJoy SPV, a special purpose vehicle created to finance smartphone leases originated by PayJoy partners
- As of March 31, 2021, \$0.5 million of a \$10.0 million capital commitment to Architect Capital PayJoy SPV, LLC had been called and funded

Select PayJoy Equity Investors





Investment Activity – SuRo Capital Sports

SuRo Capital Sports Description

- SuRo Capital Sports is a wholly-owned subsidiary of SuRo Capital focused on investing in companies in the broader sports betting industry
- · Potential target investments include
 - o B2B Data Solutions
 - Integrity Providers
 - Differentiated Operators
 - o Consumer Engagement Platforms

Opportunity

- The sports betting industry has experienced a significant boost from increased legalization around the United States with 25 states currently allowing sports betting of some kind
- Despite major players in the industry, smaller, high-growth, disruptive companies provide compelling investment opportunities



9

SuRo Capital Investment

- SuRo Capital has committed \$10.0 million to SuRo Capital Sports; to date, \$1.0 million has been invested in BettorView
- In Q1 2021, SuRo Capital Sports made its first investment via a \$1.0 million SAFE in BettorView, a software for bars, restaurants, venues, and arenas to engage their guests and monetize on sports betting through a second screen experience

Current Investments





Investment Portfolio Activity – Investments

Investment Portfolio Activity

Portfolio Company	Investment	Transaction Date	Amount (\$ in millions)
NewLake Capital Partners, Inc. (f/k/a GreenAcreage Real Estate Corp.)	Common Shares	02/12/2021	\$0.5
Churchill Sponsor VI, LLC	Common Share Units & Warrant Units	02/25/2021	\$0.2
Churchill Sponsor VII, LLC	Common Share Units & Warrant Units	02/25/2021	\$0.3
Shogun Enterprises, Inc.	Preferred Shares, Series B-1	02/26/2021	\$3.5
Shogun Enterprises, Inc.	Preferred Shares, Series B-2	02/26/2021	\$3.5
Architect Capital PayJoy SPV, LLC	Membership Interest in Lending SPV	03/24/2021	\$0.5(1)
SuRo Capital Sports, LLC ⁽²⁾	Simple Agreement for Future Equity ("SAFE")	03/25/2021	\$1.0

⁽¹⁾ As of March 31, 2021, \$0.5 million of a \$10.0 million capital commitment to Architect Capital PayJoy SPV, LLC had been called and funded..

10



⁽²⁾ SuRo Capital Sports, LLC is a wholly-owned subsidiary of SuRo Capital. On March 25, 2021, SuRo Capital Sports invested \$1.0 million in a Simple Agreement for Future Equity ("SAFE") of Commercial Streaming Solutions Inc. (d/b/a/ BettorView).

Investment Portfolio Activity – Realizations

Investment Portfolio Activity

Portfolio Company	Transaction Date	Shares Sold	Average Net Share Price ⁽¹⁾	Net Proceeds (\$ in millions)	Realized Gain (\$ in millions)
Palantir Technologies, Inc.(2)	Various	4,618,952	\$26.72	\$123.4	\$110.5
Palantir Lending Trust SPV I ⁽³⁾	Various	N/A	N/A	\$1.6 ⁽³⁾	\$1.6 ⁽³⁾
Residential Homes For Rent, LLC (d/b/a Second Avenue)	Various	N/A	N/A	\$0.4 (4)	\$ - (4)

⁽⁴⁾ As of March 31, 2021, \$0.4 million has been received from Residential Homes for Rent, LLC (d/b/a Second Avenue) related to the 15% term loan due December 23, 2023. Of the proceeds received, \$0.3 million repaid a portion of the outstanding principal and \$0.1 million was attributed to interest.



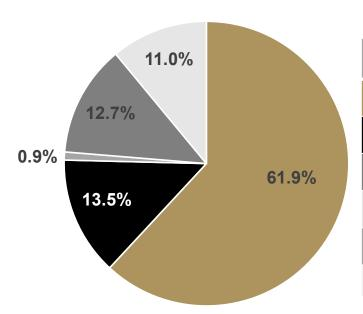
⁽¹⁾ The average net share price is the net share price realized after deducting all commissions and fees on the sale(s), if applicable.

⁽²⁾ As of March 4, 2021, all shares of Palantir Technologies, Inc. had been sold.

⁽³⁾ During the quarter ended March 31, 2021, 600,000 of the remaining 1,312,290 shares of Class A common shares of Palantir Technologies, Inc. that comprised the beneficial equity interest in underlying shares as of December 31, 2020, were sold. As of March 31, 2021, 712,290 unrestricted Class A common shares remain in Palantir Lending Trust SPV I. The realized gain from SuRo Capital's investment in Palantir Lending Trust SPV I is generated by the proceeds from the sale of shares collateralizing the repaid promissory note to Palantir Lending Trust SPV I and attributable to the Equity Participation in Underlying Collateral.

Key Investment Themes

As a Percentage of Total Investment Portfolio at Fair Value as of 3/31/2021



Legend	Industry Theme	Fair Value (\$ in millions)	% of Portfolio
	Education Technology	\$170.8	61.9%
	Marketplaces	\$37.0	13.5%
	Financial Technology	\$35.1	12.7%
	Social & Mobile	\$30.4	11.0%
	Industry Themes < 1% (1)	\$2.5	0.9%
	Total	\$275.8	100.0%

(1) Big Data & Cloud and Sustainability investment themes accounted for \$1.6 million or 0.6% and \$0.9 million or 0.3%, of Total Investment Portfolio as of 3/31/2021, respectively.



Financial Highlights

For the Quarter Ended March 31, 2021

First Quarter 2021

	That Quarter Local	
	Amount (\$ in millions)	Per Share ⁽¹⁾
Net Assets at Beginning of Period	\$301.6	\$15.14
Net Investment Loss	(\$2.8)	(\$0.12)
Net Realized Gain on Investments	\$112.2	\$4.63
Net Change in Unrealized Appreciation/(Depreciation) of Investments	(\$1.3)	(\$0.05)
Dividends Declared	(\$11.0)	(\$0.50)
Conversion of 4.75% Convertible Senior Notes due March 28, 2023	\$37.3	(\$1.10)
Stock-Based Compensation	\$0.1	\$0.01
Net Assets at March 31, 2021 ⁽²⁾	\$436.0	\$18.01

⁽¹⁾ Based on 24,205,216 total shares outstanding at March 31, 2021

⁽²⁾ Total may not sum due to rounding differences.

